

Data Sheet ROTAX[®] Rxvp 28-6T0.04

Edition 24. May 2024

Ultra-compact rotary axis ROTAX[®] Rxvp = vacuum pressure



Highlights

Resolution 64'000Inc per revolution, encoder directly on hollow shaft

360° endless rotation repeatability ±0.006° / ±20 arcsec

Running accuracy <10um

Direct mounting to ELAX® Ex Linear Motor Slide

Vacuum/Compressed air tube up to 6bar

Double bearing allows for axial force up to 180N (40lbf)

One-cable connection to XENAX®

Torque limitation and torque monitoring with XENAX[®] servo controller



General

This ultra-compact rotary axis with vacuum gripper picks parts within a typical weight range of 1mg up to 500g (1.1lbs). With the standard internal screw thread of M5, a lot of different commercially available vacuum grippers are applicable. This unit is the perfect fit for the ELAX® electric slide or for LINAX® linear motor axis.

The high precision rotary drive runs endless 360° with a resolution of 64'000 Inc/rev. They can be assembled in a grid of 30mm (1.18") next to each other. Opposing each other, the minimal distance of the ROTAX® shafts is also 30mm (1.18"). This saves space and applications can be built more compact.

> Alois Jenny Jenny Science AG

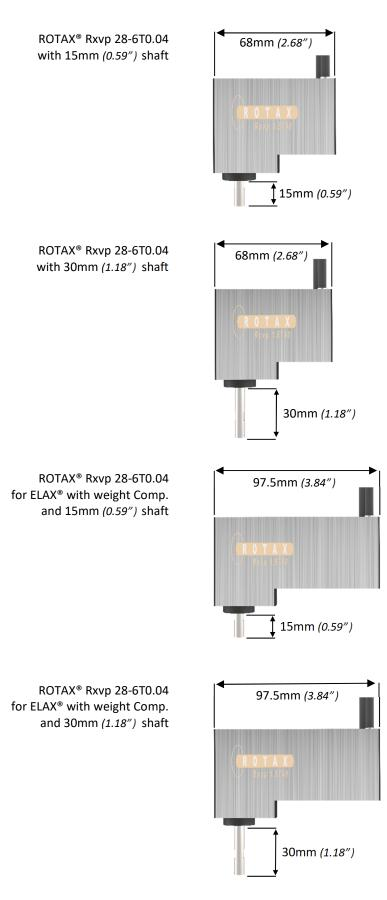


Content

1 Type Overview ROTAX [®] Rxvp	4
2 Dimension ROTAX [®] Rxvp 28-6T0.04	5
2.1 Installation for ELAX [®] without weight Comp. 68mm	5
2.2 Installation for ELAX [®] with weight Comp. 97.5mm	6
3 Modular System	7
3.1 Mounting to ELAX [®] Ex front flange	7
3.2 Mounting to ELAX [®] Y-Z composition	7
3.3 Mounting to ELAX [®] with GEKO	8
3.4 Mounting to LINAX [®] Lxu ground plate	8
4 Smart, practical details	9
4.1 Vacuum-/compressed air feed-through Ø 3mm	9
4.2 Encoder directly on the hollow shaft	9
4.3 Compact design	9
4.4 One-Cable connection reduces cabling requirements	9
5 Vacuum/compressed air variants	10
5.1 With connection plug outside diameter 4mm	10
5.2 With M5 internal thread	10
5.3 With blind plug	10
6 Accessories	11
6.1 Compressed air accessories	11
6.2 General accessories	12
7 Performance data	13
7.1 Technical specification	13
7.2 Torque/Speed curve	14
8 Accuracy	15
8.1 Positioning	15
8.2 Mechanical accuracy	15
9 Maintencance, Life time	16
9.1 Lubrication	16
9.2 Life time	16
10 Safety, Environment	17
10.1 Safety with XENAX [®] Servo Controller	17
10.2 Environmental Conditions	17
11 Note	18









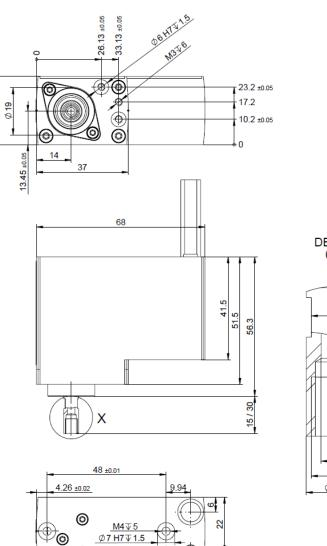
27.5 ±0.1

1

moving precisely, within tight space

2 Dimension ROTAX[®] Rxvp 28-6T0.04

2.1 Installation for ELAX[®] without weight Comp. 68mm

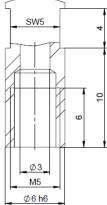


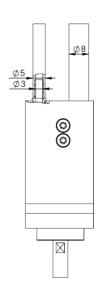
Ø

0 0

0 0

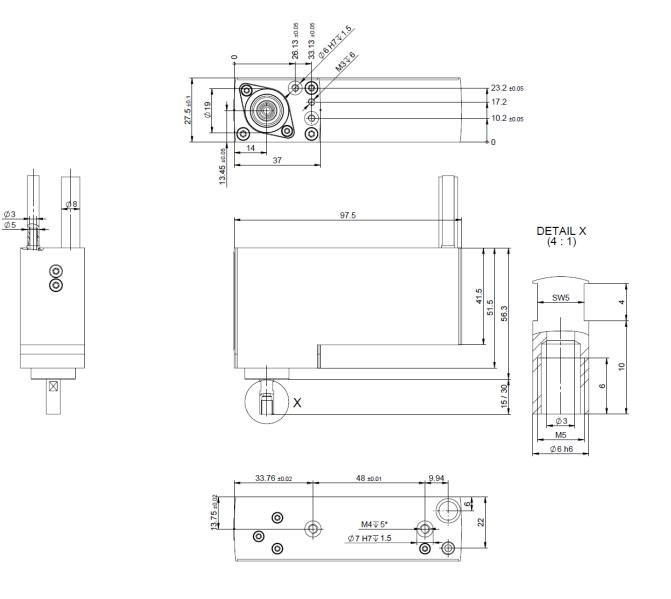








2.2 Installation for ELAX® with weight Comp. 97.5mm







3 Modular System

3.1 Mounting to ELAX[®] Ex front flange



Mounting to ELAX® Ex front flange Example: 1 x ELAX® Ex50F20 1 x ROTAX® Rxvp 28-6T0.04 2 x Dowel bushings Ø7mm 2 x Torx, M4 x 8

3.2 Mounting to ELAX[®] Y-Z composition



Mounting to ELAX® Y-Z composition Example: 1 x ELAX® Ex50F20 1 x ELAX® Ex150F20 1 x ROTAX® Rxvp 28-6T0.04 2 x Dowel bushings Ø7mm 2 x Torx, M4 x 8 1 x Hose- and Cable Feedthrough sidewise for ELAX® Z and ELAX® Y upright incl. 4 x Torx M3 x 5 2 x Torx M4 x 18 4 x Dowel bushings Ø7mm 2 x Centering pins Ø4 x 6mm



3.3 Mounting to ELAX[®] with GEKO



For the mounting to an ELAX[®] with weight compensation, the wider version 97.5mm (3.84") of the ROTAX[®] can be used.

See type overview in chapter 1.

3.4 Mounting to LINAX[®] Lxu ground plate



Mounting to an LINAX® Lxu ground plate Example: 1 x LINAX® Lxu160F60 1 x ROTAX® Rxvp 28-6T0.04 1 x Angle bracket for LINAX® Lxu incl. 4x torx M4 x 8 2 x Dowel bushings Ø7mm 2 x Centering pins Ø4 x 6mm



4 Smart, practical details

4.1 Vacuum-/compressed air feed-through Ø 3mm



The flow rate is designed for vacuum or compressed air up to 6bar. This allows vacuum grippers, precise "semiconductor nozzles" or parallel grippers with spring return to be operated.

4.2 Encoder directly on the hollow shaft



For the rotation angle measuring, the encoder is mounted directly on the shaft. With a resolution of 64,000 inc. per revolution, a repetitive accuracy of ± 20asec can be achieved. The shaft rotates with a concentricity of <10µm (<0.4mil). A zero-point sensor within 360° is already integrated.

4.3 Compact design



These compact electric servo axes are only 28mm (1.10") wide. In combination with the ELAX® Linear motor slides, Pick & Place arrangements In combination with the ELAX® linear motor slides, Pick & Place arrangements in a grid of only 30mm (1.18") are

possible. This saves space and the systems can be built more compactly, especially in comparison with the oversized robot installations.

4.4 One-Cable connection reduces cabling requirements




The one-cable connection from Jenny Science simplifies the whole machine cabling complexity. In addition, the cable chains are more compact and lighter, need less room and achieve higher dynamics.



5 Vacuum/compressed air variants

5.1 With connection plug outside diameter 4mm



The ROTAX[®] Rxvp is supplied with a Ø4mm (0.16") connection plug as standard. Recommended hose inner diameter 3mm (0.12").

Suitable for mounting on the flange side of ELAX[®] Rx linear motor slides.

5.2 With M5 internal thread



Plug nipple with M5 female thread for connection coupling such as Festo QSM-M5-41.

Not suitable for flange-side attachment to ELAX[®] Ex linear motor slides.

5.3 With blind plug

Blind plug, without vacuum/compressed air connection.



6 Accessories

6.1 Compressed air accessories



Hose PUR Outside diameter 5mm (0.20") Inside diameter 3mm (0.12")

Fits to plug nipples Ø4mm (0.16")



Hose Coupling

Plug nipple Ø4mm (0.16") with a M5 female thread

Fits to hose PUR inside diameter 3mm (0.12")



Festo QSM-M5-4I M5 outside thread Hose diameter 4mm (0.16")

Festo QSM-M5-6l M5 outside thread Hose diameter 6mm (0.24")

Fits to plug nipple Ø4mm (0.16") with M5 female thread



6.2 General accessories

Hose- and cable feedthrough on ELAX® Ex sidewise





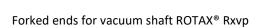


Hose- and cable feedthrough on $\mathsf{LINAX}^{\circledast}$ Lxu



Hose- and cable feedthrough ROTAX* on ELAX* Z and ELAX* Y upright









7 Performance data

7.1 Technical specification

Supply voltage				24V DC
Nominal speed ⁽¹⁾	n _N	rpm		1'000
Stall torque	M ₀	mNm	(lbf∙in)	40 (0.009)
Nominal torque ⁽¹⁾	M_{N}	mNm	(lbf•in)	40 (0.009)
Peak torqaue ⁽²⁾	М _Р	mNm	(lbf•in)	110 (0.025)
Nominal current ⁽¹⁾	I _N	А		0.920
Peak current ⁽²⁾	Ι _Ρ	А		2.530
Mechanical Data				
Max. axial load		Ν	(lbf)	180 (40.5)
Max. moment load		Nm	(lbf∙in)	1.4 (12.4)
Rotor moment of inertia	J _{Rot}	g∙cm²	(lbf∙in²)	550 (0.188)
Total weight with shaft 30mm (1.18")	m	g	(Ibs)	180 (0.04)
Total weight with shaft 15mm (0.59")	m	g	(Ibs)	175 (0.39)
Total weight for ELAX [®] with weight		_	(1), ,)	200 (0.44)
comp. & shaft 30mm (1.18")	m	g	(lbs)	200 (0.44)
Total weight for ELAX [®] with weight	100	a	(160)	105 (0.42)
comp. & shaft 15mm (0.59")	m	g	(lbs)	195 (0.43)

(1) continuous operation with 25°C(77°F) ambient temperatur and convection cooling (ambient air)

(2) peak operation (duty 10%)

Sunnly voltage

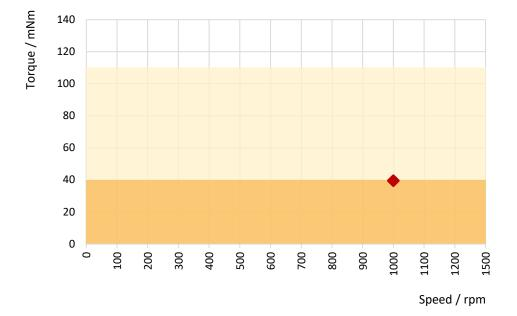
24V DC



7.2 Torque/Speed curve

Nominal operation Continous operation Peak operation			
	Nominal operation	Continous operation	Peak operation





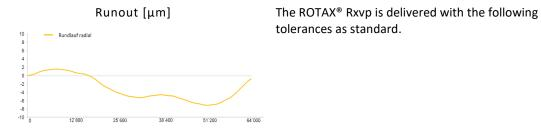


8 Accuracy

~ 4	D	•
8.1	Positior	nng
0.1	1 0010101	

Resolution polring	64`000 Inc. / revolution
Uni-directional repeatability	± 12 arcsec
Bi-directional repeatability	± 20 arcsec
Reference drive	A zero point sensor is integrated within 360°

8.2 Mechanical accuracy



Runout radial 15mm (0.59") shaft10μrRunout radial 30mm (1.18") shaft10μr

10μm (0.4mil) 10μm (0.4mil)



9 Maintencance, Life time

9.1 Lubrication

The double row angular contact ball bearing of ROTAX[®] Rxvp is maintenance-free and cannot be relubricated.

9.2 Life time

Life ti	ime calculation SWISS MADE
ROTA	X® Rxvp 28-6T0.04
L _{10h}	$=\frac{\left(\frac{C}{P}\right)^p * 10^6}{60*n}$
L _{10h}	nominal life time
C	dynamic load rating
Р	dynamic equivalent bearing load
р	Life time exponent: Ball bearing p=3
n	Speed of the bearing
Exam	ple calculation:
C=	3050[N] <i>(687lbf)</i>
	180[N] (40.5lbf)
n=	1000[rpm]
L _{10h}	$L = \frac{\left(\frac{3050}{180}\right)^3 * 10^6}{60 * 1000} = \underline{81 * 10^3 h}$

Actions with which life time can be extended:

- Trajectories with curve profiles instead of trapezoidal profiles (XENAX[®] Servo controller, default value S-curve profile = 20%).
- Dynamics not higher than needed.
- Completing non cycle time critical motions slower.
- Avoid pollution in the guides.



10 Safety, Environment

10.1 Safety with XENAX® Servo Controller

EMC Immunity Testing, Industrial Class A

EN 61000-6-2:2005 Electromagnetic compatibility (EMC), Immunity for industrial environments

EN 61326-3-1 IFA:2012 EN 61326-1, EN 61800-3, EN 50370-1

EN 61000-6-3:2001

Electromagnetic compatibility (EMC), Emission standard for residential, commercial and light-industrial environments

EN 61326-1, EN61800-3, EN50370-1 IFA:2012 Immunity for Functional Safety Functional safety of power drive systems Electrostatic discharges ESD, Electromagnetic Fields, Fast electric transients Bursts, radio frequency common mode EMC Emissions Testing, Residential Class B

Radiated EM Field, Interference voltage Functional safety of power drive systems

10.2 Environmental Conditions

Storage and transport	No outdoor storage. Storage rooms have to be well vented and dry. Storage temperature -25°C up to +55°C (-13°F up to 131°F).
Operational temperature	5°C - 50°C (41°F - 122°F) Environment, reduction in performance at 40°C (104°F).
Operational humidity	10-90% non-condensing.
Cooling	No need of external cooling.
Protection category	IP 40

JENNY SCIENCE

moving precisely, within tight space

11 Note

This data sheet contains copyright protected information. All rights are reserved. This document may not be in its entirety or partially copied, duplicated or translated without the prior consent of Jenny Science AG. Jenny Science AG grants no guarantee on, or will be held responsible for, any incidents resulting from false information.

Information in this instruction manual is subject to Modifications.

Jenny Science AG Sandblatte 11 CH-6026 Rain, Schweiz

Tel +41 (0) 41 255 25 25

www.jennyscience.ch info@jennyscience.ch

© Copyright Jenny Science AG 2024